



a section of

· · · ·

. ~

il'illi Fryslandtervoltservatiens. 13 Hickition) by the Proprietor SEQUEL TO THE First Companiani. To the 1911/11/11.30 8054,43 being a Sucception of PROGRESSIVE LESSONS. grounded upon the Harmonies of the Carly Casy Lefsons in that Hore. so as to be played with them. In Concert. by Pupils more advanced in their Studies. COMPOSED BY J. B. Loone ". "wenter of the Royal Patent Chiroplast or Hand Director & Tounder of this System of Musical Turtion London Published by J. Green Music Agent 33 Scho Square. Boston U.S. 1827. Copy Right Secured . Price 2.50

Boston, Published, & Sold by D. Brownoat his Musical Seminary. Companion to this Book \$2,30 see Catalogue 8# Page of the Comp:

-105 De Stall Protente

Mrs. Joehna Crane. april 4, 1905

.

PUBLIC LERRARY BRT 30 MOT206 SOSTON To the 12thEdition of the SEQUEL.

Satisfactory experience having proved the efficacy of his New System of Musical Instruction the Author has had the gratification to see it established with the happiest success not only throughout these Kingdoms but also in Spain, America, the East and West Indies, and other parts of the Globe.

3

8052431

From the increasing demand for these publications it is obvious that their utility is very extensively appreciated_considered merely as elementary works____this plan is Novel, and the progress of instruction rendered highly interesting and amusing.

The first Companion to the Chiroplast contains the groundwork consisting of simple Lessons adapted to the progressive improvement of the pupils and this present work consists of a series of Lessons composed expressly on those original Subjects contrived so as to be played alone as distinct Lessons in their own particular style or in full Concert with the others, being grounded on the same succession of harmonies: the Variations embracing nearly every description of passage.

By playing together the different Lessons which are seperately adapted to the different capacities of the several Performers, a complete Band is formed capable of great effect by alternate solos, duets &c. The Concert thus acquires a pleasing light and shade, the Pupils themselves are delighted and become highly interested_insensibly acquiring a knowledge of Harmony and accompaniment with a confidence in the performance unattain able by any other means.

By thus uniting many Pupils of different degrees of acquirement, all slight errors are mutually corrected, the happiest emulation is excited, and the rapid progress of improvement under these circumstances, is truly astonishing.

Before commencing the Lessons in this work it is presumed that the Pupil has already proceeded through those contained in the First and Second Companions and that he can play the Exercises and Scales by simular and contrary Motion with facility in a moderate time, he will thus have acquired a proper strength of firger and a good position of the hand and wrist.

The Exercises and Scales should be for some time daily practised even whilst the pupil is proceeding with the following Lessons __being at all times careful to observe. that the fingers lie exactly over the very centre of their respective keys, the necessity of which cannot be too strongly impressed upon themind of the pupil; and in order to be assured that all the force employed proceeds from the fingers alone, it is advisable sometimes to lay on the upper side of the hands small pieces of coin or something similar; if the execution is steady and these are not shaken off during the performance, it will warrant the best expectations of a free powerful and brilliant fingering.

(2)

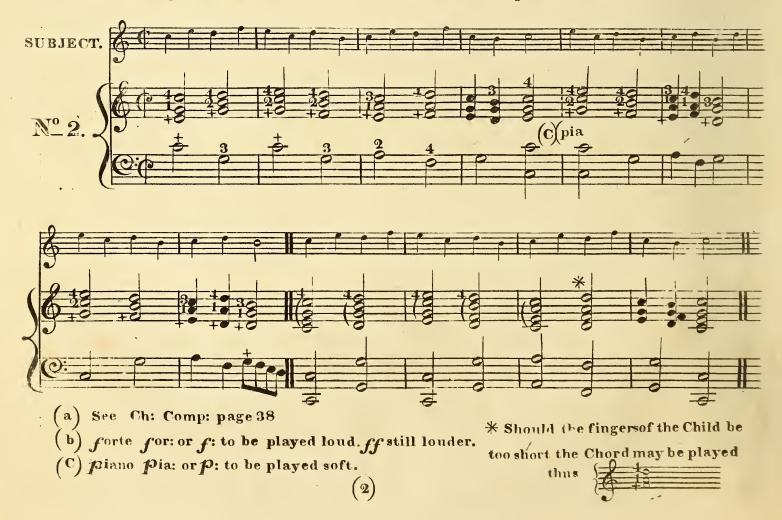
This Lesson is the Harmony of the 1st Lesson in the Companion; (the subject of which is written over it) this, if played on an Organ, will give the Pupil a just notion of the continuation of Sound. The fingers must be held down firm, while the Pupil rect... ons for each bar full One, Two, Three, Four, laying a particular emphasis on the last.

N.B. Should the pupil be unable to reach the Octave in the Bass he may use the thumb only, extending his 4th finger to the utmost towards the octave below.




Any or all of the following as far as \mathbb{N}^0 . VIII may be played in concert with Lessons \mathbb{N}^{08} II, III&IV in the Companion.

This is the Harmony of Lessons II, III & IV in the Companion and may be played as the preceding one on the Organ during their performance.




1.

The Harmony of the Chords sprinkled _____ all unnecessary motion partic_____ ularly of the 4th finger must be avoided _____ observe all the fingering especial_____ ly when the 3^d is marked.




The Right hand playing Scales__extracted from the finger Guide Lessons; the Left extended so that, whilst the thumb and 4th finger embrace the Octave the first finger is held over the 5th the Second finger over the 4th and the third finger over the 3^d of the Chord.



(h) POCO, a little, a little, slower than ALLEGRO_see On: Comp: 58.
(k) LEGATO, to be played in a smooth gliding manner, giving each note its full duration of sound:
a mark thus called a slur and placed over a succession of notes, is often used to denote that word _ as in the second bar of this Lesson. (2)


Scales for the Lefthand __extracted also from the finger Guide Lessons, the Right hand playing the Chords with firmness 'and energy.



7


(2)

Exercise in Triplets__keep the Minim well down and move the remainder of the fingers freely.

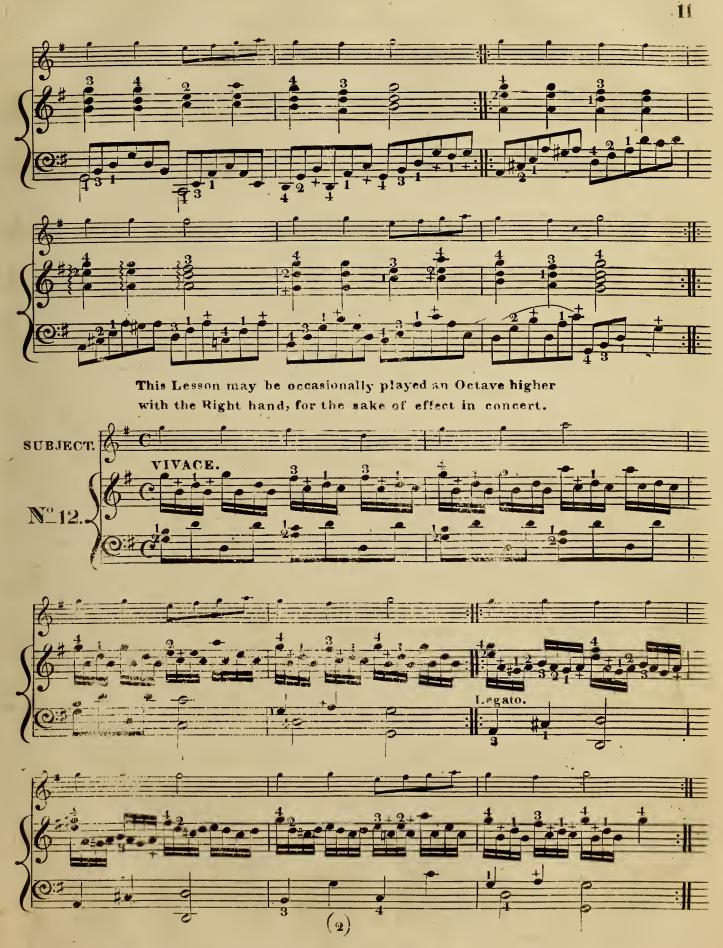




VI and VII in the Companion. (a) See Ch: Comp: page 38. (2)








[.]

This may also be played an Octave higher with the right hand when in Concert with Lesson VIII, the Pupil must be careful during the performance, to keep his 1, finger of the right hand between C# and D#.



May be played in Concert with Lesson IX in the Companion.





13


This may be played in concert with Lesson X and XII ______it requires considerable practice to produce the desired effect, especially the quick transition in the right hand from the semiquaver to the crotchet, which ought to be executed with great animation and distinctness as otherwise the effect will be absolutely destroyed... It is calculated to give boldness and energy to the hands of the Pupil.




With LESSON XI. in the Companion.



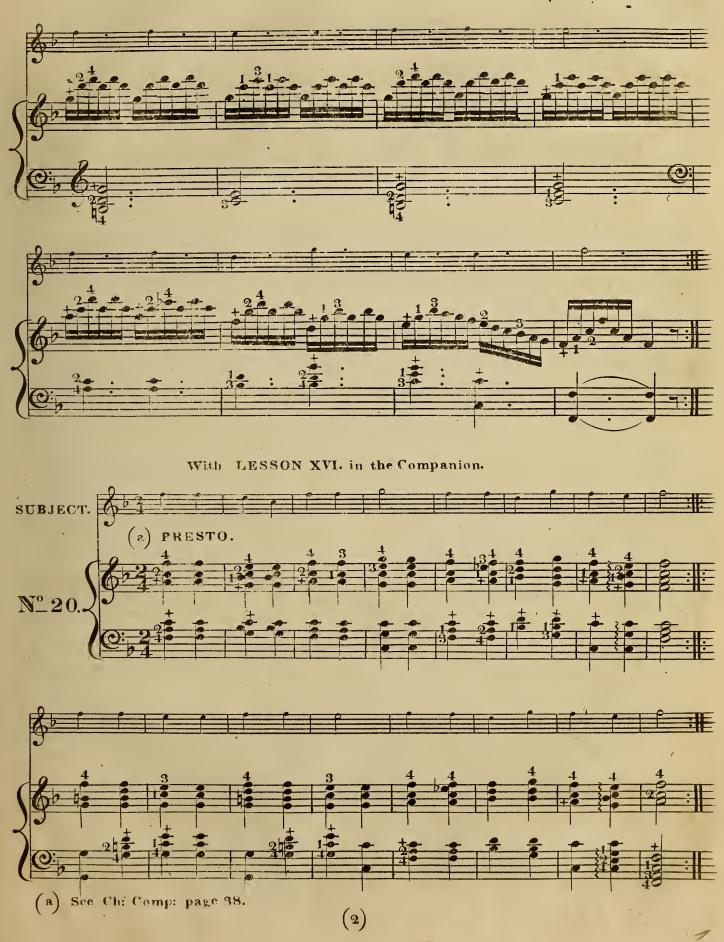





With LESSON XIV. in the Companion.







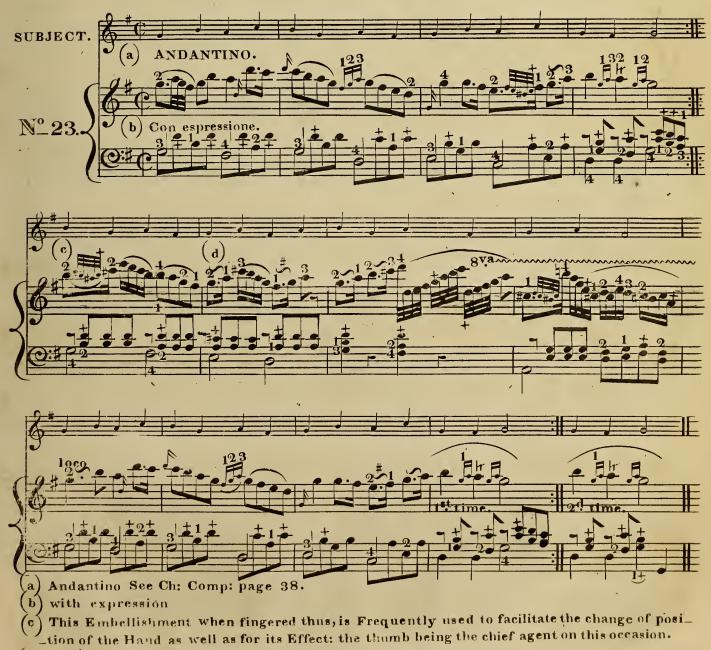


Fingered like the preceding and also to be played in concert with Lesson XVIII. in the Companion.






With LESSON XIX. in the Companion.



(d) See Ch: Comp: page 38.

(2)

With LESSON XX. in the Companion.



(2)

With LESSON XXI. For the performance of this Lesson it is necessary to remove the Chiroplast, as the Left hand is required to cross over the Right.

Count four Quavers in each bar. 2d. SUBJECT. ANDANTINO. 25. N° Legato Hand. H reft ÷ 1st time 2^d ti

21




With LESSON XXIII in the Companion.



 $\mathbf{23}$


With LESSON XXIV in the Companion.






5

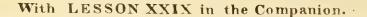
 $\mathbf{25}$






With LESSON XXVIII in the Companion.









Ejercicios en todos los TONOS MAYORES.


Escalas ascendientes y descendientes

por

Movimiento Contrario.

Nota. En cualquiera de los Calderones se puede concluir.

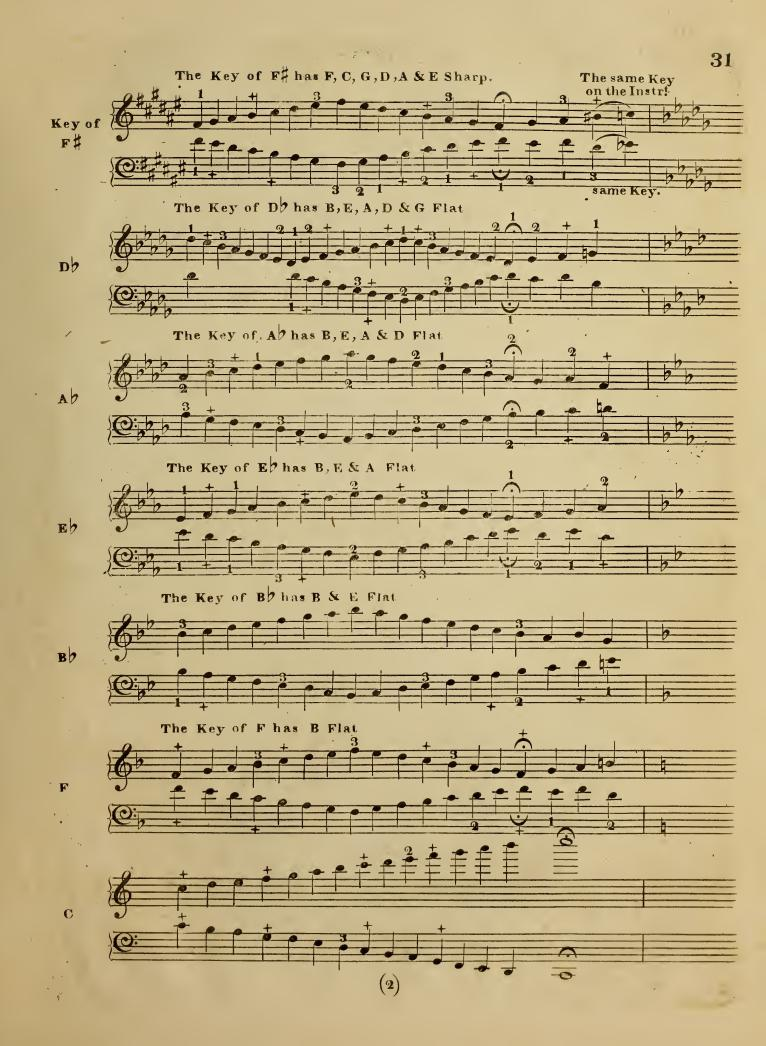
Obsérvese que estos Ejercicios deben tocarse muy despacio al principie.





30

sí





• *



